

## UNIVERSITY OF CAMBRIDGE INTERNATIONAL EXAMINATIONS International General Certificate of Secondary Education

CANDIDATE NAME			
CENTRE NUMBER		CANDIDATE NUMBER	
MATHEMATICS			0581/41
Paper 4 (Extended)			May/June 2013
		:	2 hours 30 minutes
Candidates answer on	the Question Paper.		
Additional Materials:	Electronic calculator	Geometrical instrument	ts

## **READ THESE INSTRUCTIONS FIRST**

Write your Centre number, candidate number and name on all the work you hand in.

Write in dark blue or black pen.

You may use a pencil for any diagrams or graphs.

Do not use staples, paper clips, highlighters, glue or correction fluid.

DO NOT WRITE IN ANY BARCODES.

Answer all questions.

If working is needed for any question it must be shown below that question.

Tracing paper (optional)

Electronic calculators should be used.

If the degree of accuracy is not specified in the question, and if the answer is not exact, give the answer to three significant figures. Give answers in degrees to one decimal place.

For  $\pi$ , use either your calculator value or 3.142.

At the end of the examination, fasten all your work securely together.

The number of marks is given in brackets [ ] at the end of each question or part question.

The total of the marks for this paper is 130.

This document consists of 19 printed pages and 1 blank page.



(a)		e day, Maria took 27 minutes to walk 1.8 km to school. left home at 0748.	
	(i)	Write down the time Maria arrived at school.	
		Answer(a)(i)[1	]
	(ii)	Show that Maria's average walking speed was 4 km/h.	
		Answer(a)(ii)	
		[2	2]
<b>(b)</b>	And	other day, Maria cycled the 1.8 km to school at an average speed of 15 km/h.	
	(i)	Calculate the percentage <b>increase</b> that 15 km/h is on Maria's walking speed of 4 km/h.	
		Answer(b)(i)	
	(ii)	Calculate the percentage <b>decrease</b> that Maria's cycling time is on her walking time of 27 minutes.	of
		Answer(b)(ii)	3]

For

Examiner's Use

(iii)	After school, Maria cycled to her friend's home. This took 9 minutes, which was 36% of the time Maria takes to walk to her friend's home.
	Calculate the time Maria takes to walk to her friend's home.
	Answer(b)(iii) min [2]

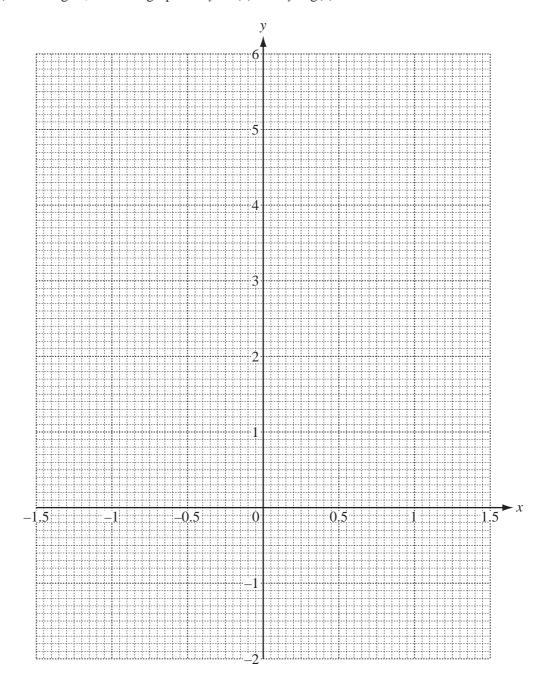
$$f(x) = 3 - x - x^2$$
  $g(x) = 3^x$ 

(a) Complete the tables of values for f(x) and g(x).

x	-1.5	-1	-0.5	0	0.5	1	1.5
f(x)	2.25	3	3.25		2.25	1	-0.75
х	-1.5	-1	-0.5	0	0.5	1	1.5
g(x)	0.19		0.58		1.73	3	5.20

[3]

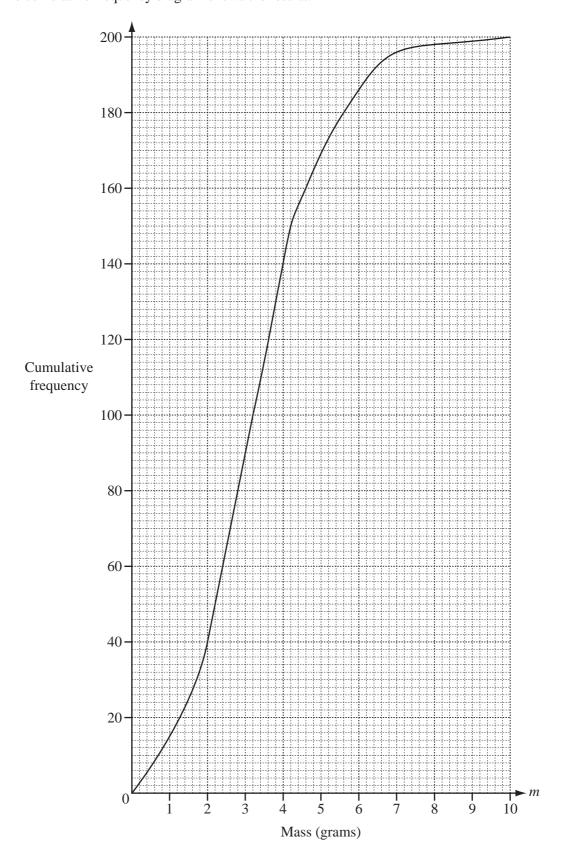
(b) On the grid, draw the graphs of y = f(x) and y = g(x) for  $-1.5 \le x \le 1.5$ .



[6]

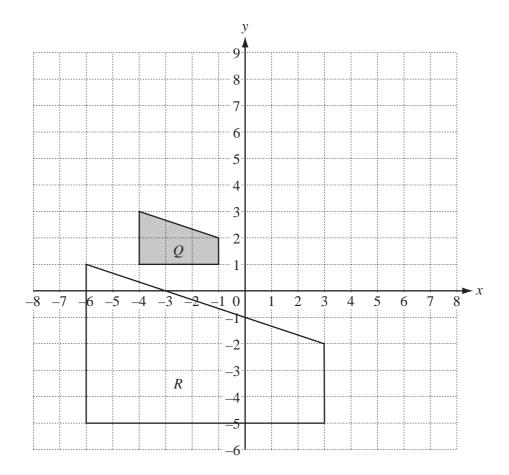
(c) For $-1.5 \le x \le 1.5$ , use your graphs to solve
$(\mathbf{i})  \mathbf{f}(x) = 0,$
$Answer(c)(i) x = \dots [1]$
(ii) $g(x) = 4$ ,
$Answer(c)(ii) x = \dots [1]$
(iii) $f(x) = g(x).$
$Answer(c)(iii) x = \dots [1]$
(d) By drawing a suitable tangent, find an estimate of the gradient of the graph of $y = f(x)$ when $x = 0.5$ .
$Answer(d) \qquad [3]$

3 200 students estimate the mass (*m* grams) of a coin. The cumulative frequency diagram shows the results.



(a)	Fine	d									
	(i)	the median,									
	(ii)	the upper qu	artile,		Answer(a)(	i)		g [1]			
					Answer(a)(i	i)		g [1]			
	(iii)	the 80th perc	centile,								
					Answer(a)(ii	i)		g [1]			
	(iv)	the number of	of students who	ose estimate is	7 g or less.						
					Answer(a)(iv	v)		[1]			
(b)	(i)	Use the cum	ulative freque	ncy diagram to	complete the	frequency tabl	e.				
	Mass	s (m grams)	$0 < m \le 2$	$2 < m \le 4$	$4 < m \le 6$	$6 < m \le 8$	$8 < m \le 10$				
	Freq	uency	40				2				
	<ul><li>(ii) A student is chosen at random.</li><li>The probability that the student estimates that the mass is greater than <i>M</i> grams is 0.3.</li><li>Find the value of <i>M</i>.</li></ul>										
	$Answer(b)(ii) M = \dots [2]$										

For Examiner's Use



(a) Describe fully the **single** transformation that maps shape Q onto shape R.

- **(b)** (i) Draw the image when shape Q is translated by the vector  $\begin{pmatrix} 5 \\ 4 \end{pmatrix}$ . [2]
  - (ii) Draw the image when shape Q is reflected in the line x = 2. [2]
  - (iii) Draw the image when shape Q is stretched, factor 3, x-axis invariant. [2]
  - (iv) Find the  $2 \times 2$  matrix that represents a stretch of factor 3, x-axis invariant.

$$Answer(b)$$
(iv)  $\left( \right)$  [2]

(c) Describe fully the **single** transformation represented by the matrix  $\begin{pmatrix} 0 & 1 \\ 1 & 0 \end{pmatrix}$ .

Height (h cm)	$150 < h \le 160$	$160 < h \le 165$	$165 < h \le 180$	$180 < h \le 190$
Frequency	5	9	18	10

The table shows information about the heights of a group of 42 students.

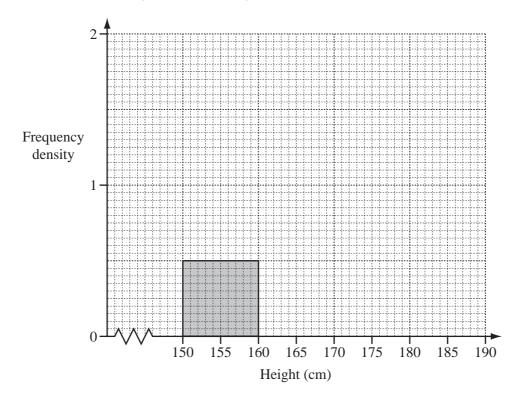
(a) Using mid-interval values, calculate an estimate of the mean height of the students. Show your working.

Answer(a) ...... cm [3]

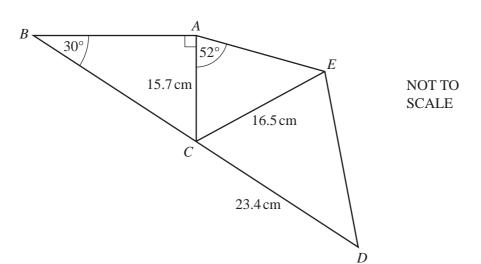
**(b)** Write down the interval which contains the lower quartile.

*Answer(b)* ...... [1]

(c) Complete the histogram to show the information in the table. One column has already been drawn for you.



[4]



For Examiner's Use

In the diagram, BCD is a straight line and ABDE is a quadrilateral. Angle  $BAC = 90^{\circ}$ , angle  $ABC = 30^{\circ}$  and angle  $CAE = 52^{\circ}$ . AC = 15.7 cm, CE = 16.5 cm and CD = 23.4 cm.

(a) Calculate BC.

$$Answer(a) BC = \dots cm [3]$$

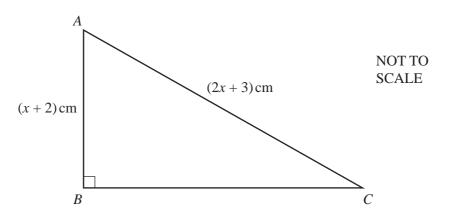
**(b)** Use the sine rule to calculate angle *AEC*. Show that it rounds to 48.57°, correct to 2 decimal places.

Answer(b)

(c)	(i)	Show that angle $ECD = 40.6^{\circ}$ , correct to 1 decimal place.	For Examiner's
		Answer(c)(i)	Use
		ſ	[2]
			,
	(ii)	Calculate <i>DE</i> .	
		4 ( \( \( \' \) \\ \\ \\ \)	. 41
		$Answer(c)(ii) DE = \dots cm [$	[4]
<b>(d)</b>	Cal	culate the area of the quadrilateral <i>ABDE</i> .	
		Answer(d)	[4]

For

7 (a)



In triangle ABC, AB = (x + 2) cm and AC = (2x + 3) cm.

$$\sin ACB = \frac{9}{16}$$

Find the length of *BC*.

$$Answer(a) BC = \dots cm [6]$$

For

Examiner's Use

- **(b)** A bag contains 7 white beads and 5 red beads.
  - (i) The mass of a red bead is 2.5 grams more than the mass of a white bead. The total mass of all the 12 beads is 114.5 grams.

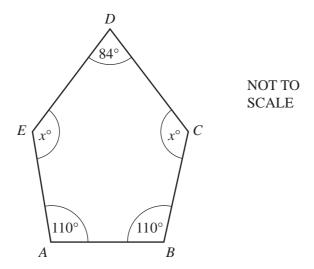
Find the mass of a white bead and the mass of a red bead.

Answer(b)(i) White	 g	
Red	ø	[5]

(ii)	Two beads are taken out of the bag at random, without replacement.								
	Fino	the probability that	y that						
	(a)	they are both white,							
			Answer(b)(ii)(a)[2]						
	<b>(b)</b>	one is white and one is red.							
			Answer(b)(ii)(b)						

8 (a)

For Examiner's Use



In the pentagon ABCDE, angle EAB = angle ABC = 110° and angle CDE = 84°. Angle BCD = angle DEA = x°.

(i) Calculate the value of x.

(ii) BC = CD. Calculate angle CBD.

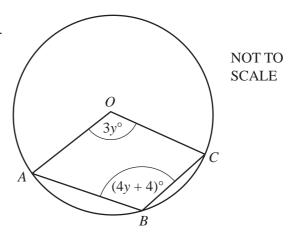
$$Answer(a)$$
(ii) Angle  $CBD = \dots$  [1]

(iii) This pentagon also has one line of symmetry. Calculate angle *ADB*.

$$Answer(a)$$
(iii) Angle  $ADB = \dots$  [1]

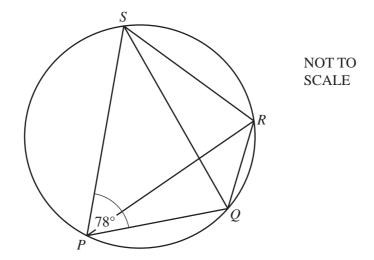
(b) A, B and C lie on a circle centre O. Angle  $AOC = 3y^{\circ}$  and angle  $ABC = (4y + 4)^{\circ}$ .

Find the value of y.



**(c)** 

For Examiner's Use



In the cyclic quadrilateral PQRS, angle  $SPQ = 78^{\circ}$ .

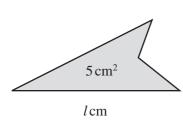
(i) Write down the geometrical reason why angle  $QRS = 102^{\circ}$ .

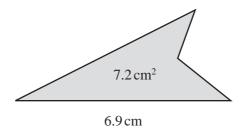
(ii) Angle PRQ: Angle PRS = 1:2.

Calculate angle PQS.

Answer(c)(ii) Angle  $PQS = \dots$  [3]

**(d)** 





NOT TO SCALE

The diagram shows two similar figures.

The areas of the figures are  $5\,\mathrm{cm}^2$  and  $7.2\,\mathrm{cm}^2$ .

The lengths of the bases are l cm and 6.9 cm.

Calculate the value of l.

$$f(x) = x^2 + x - 3$$
  $g(x) = 2x + 7$ 

$$g(x) = 2x + 7$$

$$h(x) = 2^x$$

For Examiner's Use

(a) Solve the equation f(x) = 0. Show all your working and give your answers correct to 2 decimal places.

Answer(a) 
$$x = .....$$
 or  $x = .....$  [4]

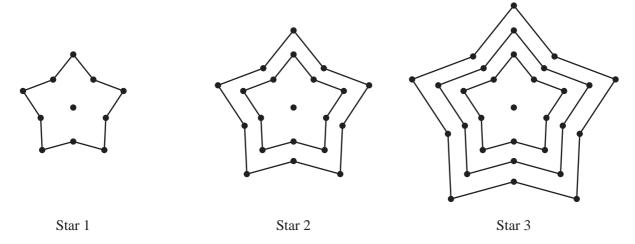
**(b)**  $fg(x) = px^2 + qx + r$ 

Find the values of p, q and r.

$$Answer(b) p = \dots$$

$$r = \dots [3]$$

(c)	Find $g^{-1}(x)$ .	
	$Answer(c) g^{-1}(x) = \dots$	[2]
(d)	Find $x$ when $h(x) = 0.25$ .	
	$Answer(d) x = \dots$	[1]
(e)	Find hhh(3). Give your answer in standard form, correct to 4 significant figures.	
	Answer(e)	[4]



The diagrams show a sequence of stars made of lines and dots.

(a) Complete the table for Star 5, Star 7 and Star n.

	Star 1	Star 2	Star 3	Star 4	Star 5	Star 7	Star n
Number of lines	10	20	30	40			
Number of dots	11	21	31	41			

[4]

(b) The sums of the number of dots in two consecutive stars are shown in the table.

Star 1 and Star 2	Star 2 and Star 3	Star 3 and Star 4
32	52	72

Find the sum of the number of dots in

(i) Star 10 and Star 11,

(ii) Star n and Star (n + 1),

(iii) Star (n + 7) and Star (n + 8).

(c)	The <b>total number of dots</b> in the first $n$ stars is given by the expression $5n^2 + 6n$ .		
	(i) Show that this expression is correct when $n = 3$ .		
	Answer(c)(i)		
		[2]	
	(ii) Find the total number of dots in the first	t 10 stars.	
		Answer(c)(ii)[1]	
(d)	The total number of dots in the first $n$ stars. The number of dots in the $(n + 1)$ th star is		
	Add these two expressions to show that the	total number of dots in the first $(n + 1)$ stars is	
	$5(n+1)^2 +$	6(n+1).	
	You must show each step of your working.		
	Answer(d)		
	This wer (u)		
		F / A 3	
		[4]	

## **BLANK PAGE**

Permission to reproduce items where third-party owned material protected by copyright is included has been sought and cleared where possible. Every reasonable effort has been made by the publisher (UCLES) to trace copyright holders, but if any items requiring clearance have unwittingly been included the publisher will be pleased to make amends at the earliest possible opportunity.

University of Cambridge International Examinations is part of the Cambridge Assessment Group. Cambridge Assessment is the brand name of University of Cambridge Local Examinations Syndicate (UCLES), which is itself a department of the University of Cambridge.