

# UNIVERSITY OF CAMBRIDGE INTERNATIONAL EXAMINATIONS International General Certificate of Secondary Education

GEOGRAPHY 0460/41

Paper 4 Alternative to Coursework

October/November 2012

**INSERT** 

1 hour 30 minutes

#### **READ THESE INSTRUCTIONS FIRST**

This Insert contains Figs 1, 2 and 7, Tables 1, 2, 3 and 4 and Photograph A for Question 1 and Figs 8, 9 and 10 for Question 2.

The Insert is **not** required by the Examiner.

This document consists of 10 printed pages and 2 blank pages.

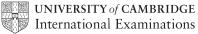


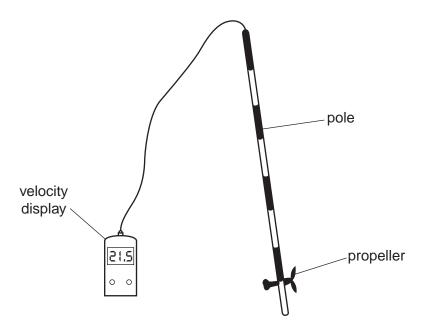
Fig. 1 for Question 1

# **Recording chart**

Distance from left bank (m)	Depth (m)
0.0	
0.2	
0.4	
0.6	
0.8	
1.0	
1.2	
1.4	
1.6	
1.8	
2.0	
2.2	
2.4	
2.6	
2.8	
3.0	

Fig. 2 for Question 1

Diagram of flowmeter



Photograph A for Question 1




Table 1 for Question 1
Width and depth (straight section)

Distance from left bank (m)	Depth (m)
0.0	0.00
0.2	0.08
0.4	0.18
0.6	0.24
0.8	0.26
1.0	0.26
1.2	0.28
1.4	0.29
1.6	0.26
1.8	0.24
2.0	0.26
2.2	0.24
2.4	0.20
2.6	0.15
2.8	0.10
3.0	0.00

Table 2 for Question 1

Velocity (straight section)

	Position in channel		
	Left side	Middle	Right side
Test 1	25 18 2		27
Test 2	26 19 23		23
Test 3	26	20	27
Test 4	33	20	25
Test 5	27	18	23
Average (mean) time	27.4	19	25
Average velocity (metres per sec)	0.36	0.53	0.40

Table 3 for Question 1
Width and depth (meander)

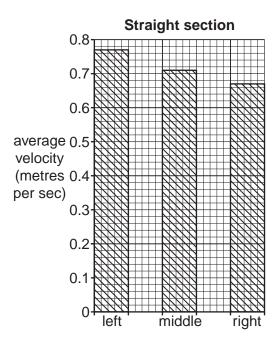
Distance from left bank (m)	Depth (m)
0.0	0.00
0.2	0.19
0.4	0.27
0.6	0.40
0.8	0.47
1.0	0.59
1.2	0.58
1.4	0.61
1.6	0.66
1.8	0.67
2.0	0.60
2.2	0.56
2.4	0.47
2.6	0.22
2.8	0.00

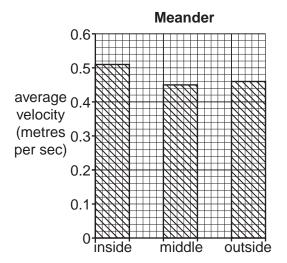
Table 4 for Question 1
Velocity (meander)

	Position in channel			
	Inside	Middle	Outside	
Test 1	17	15	14	
Test 2	14	16	14	
Test 3	13	14	12	
Test 4	16 13		12	
Test 5	15 13 1		13	
Average (mean) time	15	14.2	13	
Average velocity (metres per sec)	0.66	0.70	0.77	

Fig. 7 for Question 1

# Results of boys' fieldwork on measurement of river velocity





# Fig. 8 for Question 2

#### Land use in the CBD

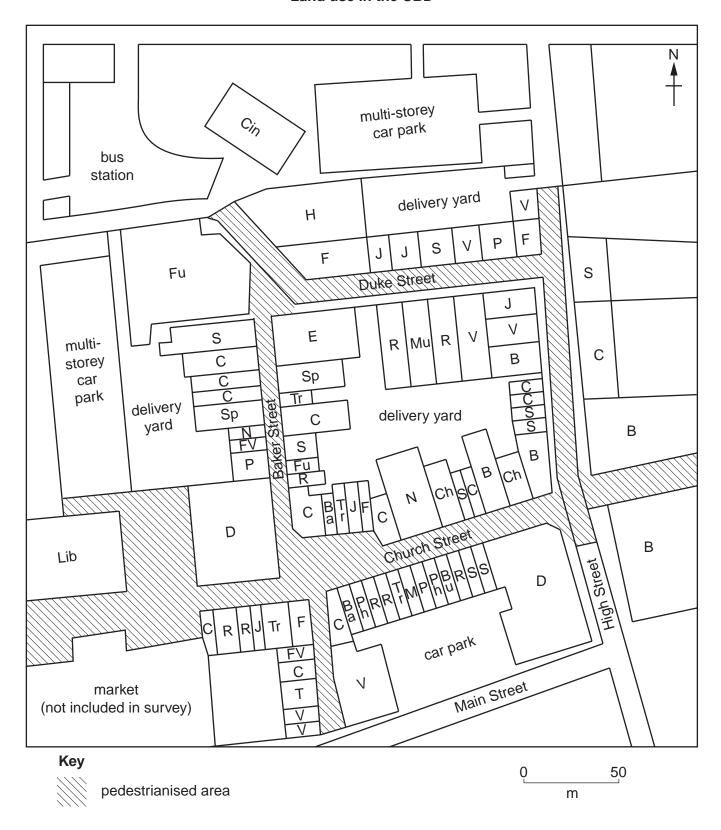
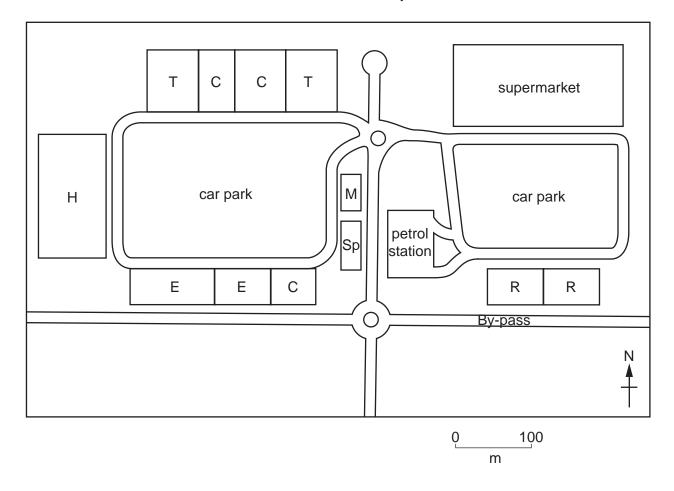


Fig. 9 for Question 2

# Land use in the retail park



# Key to Figs 8 and 9

# **Shops**

Ва	Baker		
Bu	Butcher		
С	Clothes		
Ch	Chemist		
D	Department store		
E	Electrical goods		
F	Food/drink		
Fu	Furniture		
FV	Fruit and vegetables		
Н	Home improvement		
J	Jewellery		
M	Motoring goods		
Mu	Music/games/films		
N	Newsagent		
Р	Mobile (cell) phones		
Ph	Photography		
S	Shoes		
Sp	Sports		
Т	Toys		

### **Services**

В	Bank
Cin	Cinema
Lib	Library
R	Restaurant/café/take-away
Tr	Travel agent

V Vacant/unoccupied building

# Fig. 10 for Question 2

# **Shopping questionnaire**

Date:			Time:			
	lent at King I ny geography		. Please co	ould you an	swer two questions to help	
1. What	is the main	reason you are	shopping	here toda	y?	
	Near hom	ie			Near work	
	Visitor to	the area			Good parking	
	Wide ran	ge of shops avo	ailable		Good value for money	
Male [	Furniture Other	:/electrical go Female	oods		Clothes / jewellery	
Age: [		nd under		17 - 30	31 - 45	
Thank you	46 - I very much	60 for your help ai	nd time.	Over 60		

# **BLANK PAGE**

#### **BLANK PAGE**

Permission to reproduce items where third-party owned material protected by copyright is included has been sought and cleared where possible. Every reasonable effort has been made by the publisher (UCLES) to trace copyright holders, but if any items requiring clearance have unwittingly been included, the publisher will be pleased to make amends at the earliest possible opportunity.

University of Cambridge International Examinations is part of the Cambridge Assessment Group. Cambridge Assessment is the brand name of University of Cambridge Local Examinations Syndicate (UCLES), which is itself a department of the University of Cambridge.