PLEASE NOTE THAT THIS VERSION WAS UPDATED 27/06/06 AND SUPERCEDES ANY PREVIOUS VERSION.

www.theallpapers.com

UNIVERSITY OF CAMBRIDGE INTERNATIONAL EXAMINATIONS

Specimen for 2008

GCE A LEVEL

MARK SCHEME

MAXIMUM MARK: 90

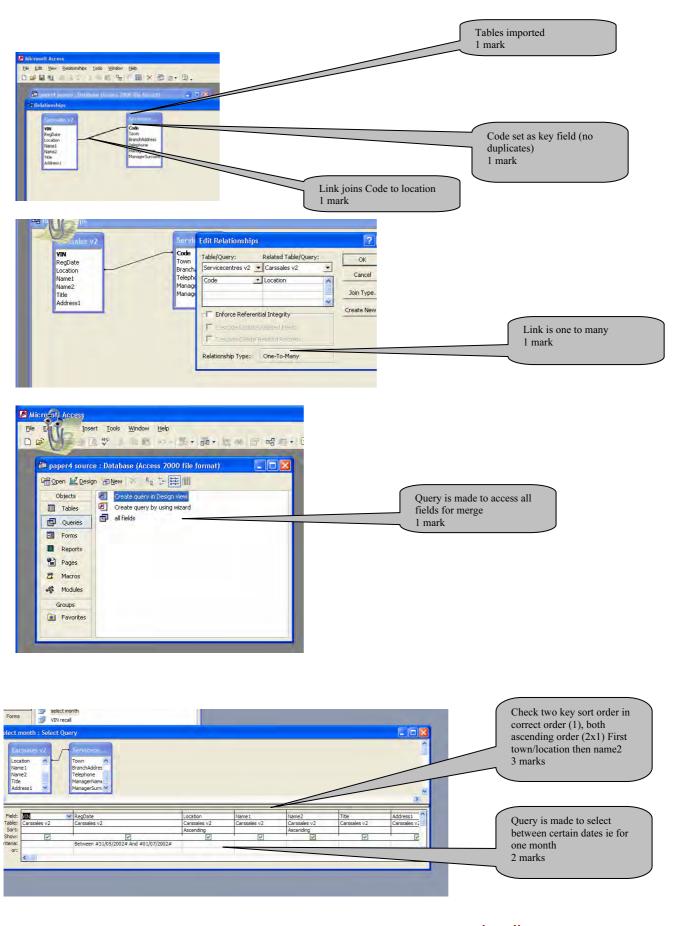
SYLLABUS/COMPONENT: 9713/04

APPLIED INFORMATION AND COMMUNICATION TECHNOLOGY Practical Test



Task A

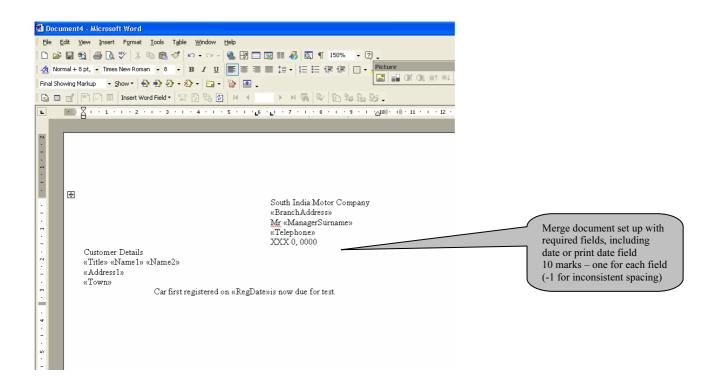
Files carsales.csv and servicecentres.csv imported to suitable software

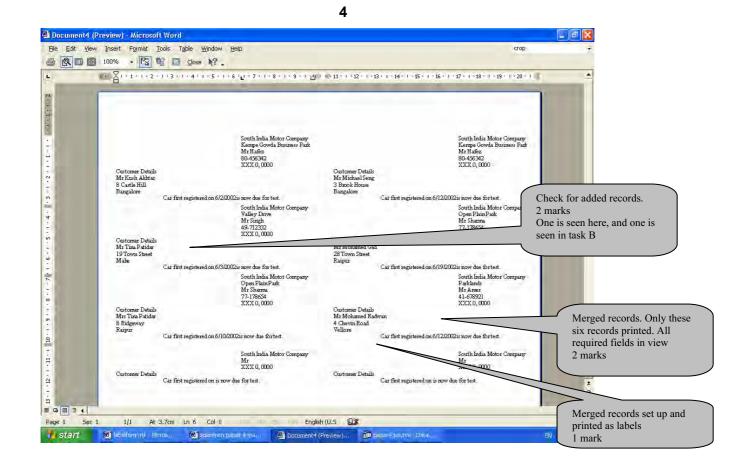


www.theallpapers.com



ument4 - Microsoft Word					_ B X	
Edit View Insert Format Iools Table Window Help 유민 관리 승규 (사상 사용) 이 아이 아이 운영 전 이 아이 아		the second se	ture	crop	+ X	
lormal + 8 pt, ← Times New Roman ← 8 ← B Z <u>U</u> E = 5 showing Markup ← Show ← O O O ← O ← C ← O C ← O = C C C C C C C C C C C			📲 OT OL \$1 \$1 #	化三苯基	91 2	
	L6 . L1 . 7	1 + 8 + 1 + 9 + 1 - 14		🔺 💠 👘 Mail Mer		
		Mail Merge Recipients			2	
		To sort the list, click the approp specific criteria, such as by city buttons to add or remove recip List of recipients:	click the arrow next to the colu			
		Title 💌 Addre			Na 💌 Na	
æ	South L «Branch <u>Mr</u> «Ma	Mr 8 Castle Hill Mr 3 Brook Ho Mr 19 Town St Mr 28 Town St Mr 8 Ridgeway Mr 4 Chevin R	se V585 6/12/2002 eet VNM 6/3/2002 eet V5D 6/19/2002	BA Mi MA Tii RA Mi RA Tii	ush Akhtar ichael Seng na Patidar ohamed Gad na Patidar ohamed Radwan	
Customer Details «Title» «Name1» «Name2»	«Teleph XXX 0,					
«Address1»			L ser L			
«Town» Car first registered on «RegI	Date»is now o	Select All Clear All Eind Edit	Refresh Validate			
«Next Record»			«Next Rec	• <u>Step 3</u>	hows results of s town then surna marks shown abo	ame.
834			2		ange your labels Starting document	
1 Sec 1 1/1 At 3.4cm Ln 5 Col 14 R5 7 Start @ labelform.rtf - Micros @ specimen paper 4 ma	RK EXT OVR E		source : Data		EN 🤦 19:45	



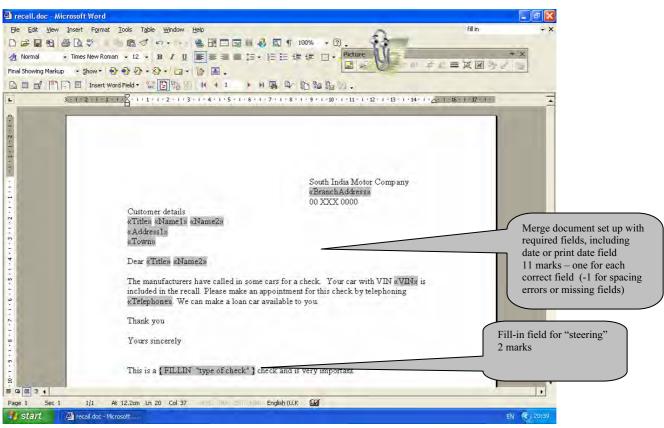


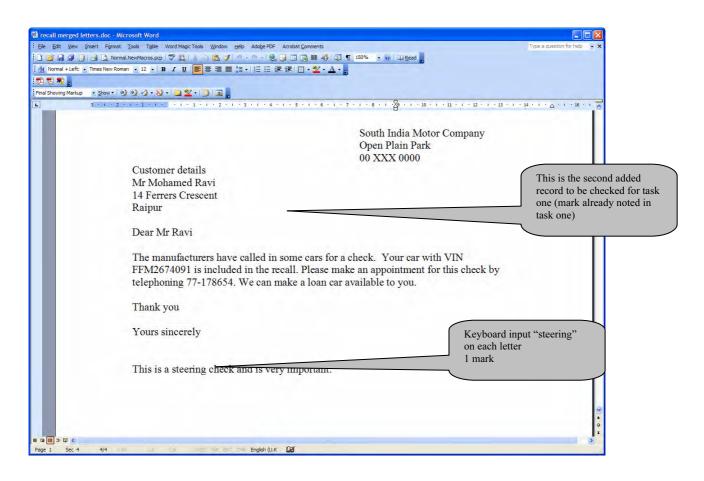
Task B

VIN RegDate Location Name1 Name2 Title Address1 Town BranchAddres Telephone ManagerNamt ManagerSum.						Ext cha 1 m Sele 1 m Sele	rge criteria entered ract second two racters aark ect on FM aark ect before specified da aark
ield: VIN all fields	VIN Recall: Mid([VIN]	,2,2) Reprint	Location	Name1 all fields	Name2 all fields	Title all fields	Address1 all fields
iort: iow: eria:	"FM"	₩01/01/20				V	E

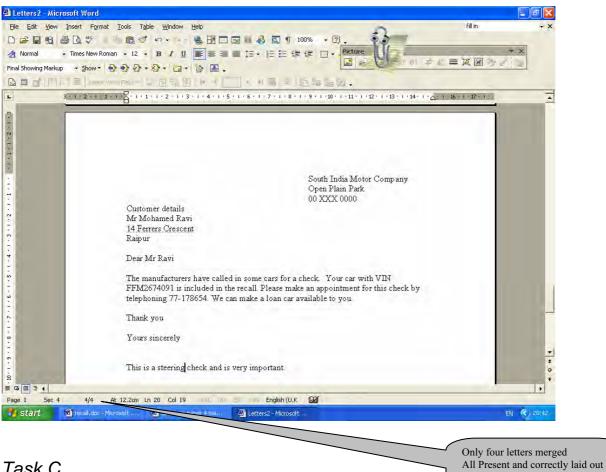
© UCLES 2006











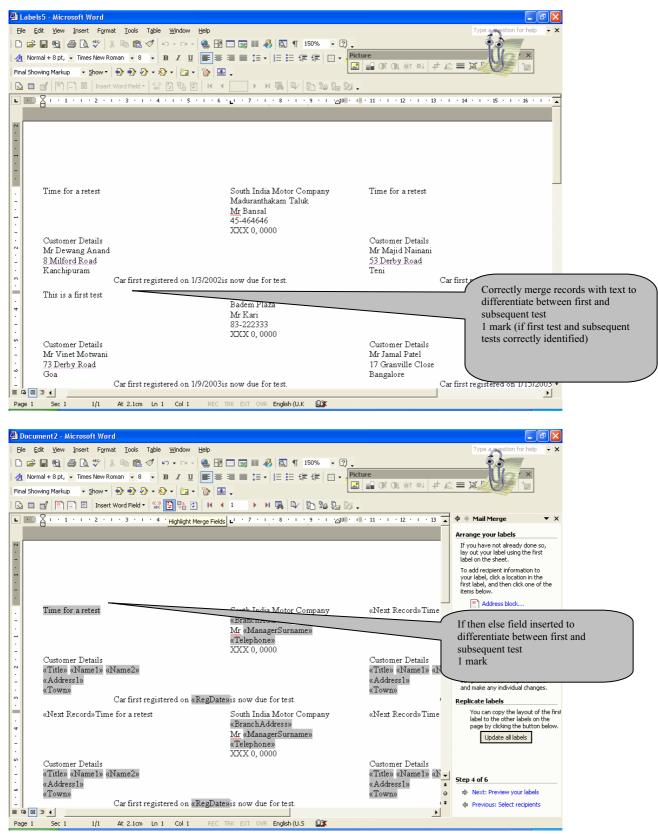
Task C

osoft Access		1 mark	
	Tools Window Help		
	21월 22년 이 - 이 - [8] 왕 금추 국		
	1 8 43 5 1 1 1 1 1 1 1 1 1 1 1 1 1 1 1 1 1 1		
s paper4 source :	Database (Access 2000 file format)		
Servicecentres v2	: Table		
Field Name	Data Type		
ode	Text		
own ranchAddress	Text Text		
elephone	Text		
lanagerName	Text		
lanagerSurname	Text		
		Field Properties	
eneral Lookup			
ld Size	255		
rmat			
out Mask			
ption			
fault Value			
lidation Rule lidation Text		A field name car	
quired	No	The state and state and state	
	Yes		
w Zero Length	Yes (No Duplicates)		
ow Zero Length dexed	No		
dexed icode Compression			
dexed icode Compression E Mode	No Control		
dexed icode Compression E Mode E Sentence Mode	No Control None		
dexed icode Compression E Mode			
dexed icode Compression E Mode E Sentence Mode art Tags	None		
dexed icode Compression E Mode E Sentence Mode	None	CODE field no duplicates	
dexed icode Compression E Mode E Sentence Mode art Tags	None	CODE field no duplicates	
lexed icode Compression E Mode E Sentence Mode art Tags	None	CODE field no duplicates 2 marks	

Carssales v2.3 Table VIN RegDate VEW10 0301/2002 VEW10 311/0202 VAM06 T701/2002 VEW10 311/0202 VEW10 311/0202 VEW10 311/0202 VEW10 311/0202 VEW10 311/0202 VEW10 311/0202 VEW14 310/0203 VEW15 211/04/204 VEW15 211/04/204 VEW15 211/04/204 VEW16 300/04/2003 MAMe Kush VEW17 101/12/205 RA Raipur Ankur Shashan VX170 130/32005 VEW173 231/02005 VEW173 231/02005 VEW173 231/02005 VEW173 231/02005 VEW173 231/02005 VEW173 231/02002 VEW173 231/02002 VEW173 231/02002 VEW173 30/04/2002 VEW173 30/04/2002 VEW174	
VHM00 0301/2002 V Verage Dewang VBW10 31/0/2002 Code Town Kratika VBW10 10/0/2002 Code Town Kratika VBW75 21/0/2004 KA Kanchipuran Surbhi VRM66 0/0/0/2002 MU Mumbai Ankur VVB77 10/0/2005 RA Raipur Surbhi VVB77 10/0/2005 RA Raipur Shashan VVB77 10/0/2005 VE Veloce Sidthard VNB73 22/0/2002 VE Ariget Sidthard VNB73 22/0/2002 VE Ariget Sidthard VSB28 04/06/2004 BA Viktarn Sidthard VKW20 17/0/42002 FE Ritu Sidthard VFM77 30/04/2002 Sidthard Sidthard	
VBW10 31/10/2002 Code Town Vakita VAM06 17/01/2002 CO Goa Surbit VRN54 30/04/2003 MA Mahe Surbit Location field controlled by lookup list VRN66 06/04/2002 MA Mahe Kush Ankur VVB77 10/12/2005 RA Raipur Ankur Shashan VVB77 13/03/2003 VE Vellore Sidhart Sidhart VMR88 12/09/2002 VE Vellore Sidhart Sidhart VMR88 12/09/2002 VE Vellore Sidhart VMR88 12/09/2002 VE Vellore Sidhart VMR97 17/04/2002 VE Arjeet Vellore VMR88 12/09/2002 VE Arjeet Vellore Sidhart VMR97 17/04/2002 VE Arjeet Sidhart Sidhart VFM77 30/04/2002 VA Sidhart Sidhart VFM77 30/04/2002 Sidhart Sidhart VFW77 30/04/2002 <	
VAM06 17/01/2002 GO Goa Hejd Location field controlled by VRW76 21/04/2004 KA Kanchipuram Surbhi Kush VRW06 06/04/2002 MA Mahe Ankur VWB77 10/12/2005 RA Raipur Ankur VWB77 10/12/2005 RA Raipur Sidhard VMN88 12/09/2002 VE Vellor Sidhard VB873 23/10/2005 VE Vellor Sidhard VSB28 04/06/2004 BA Vikram Vikram VIR902 12/09/2002 VE Arjeet Ritu VR077 30/04/2002 KA Siddhard Siddhard stift Access Jiew Irsert Query Tools Window Help Siddhard Siddhard	
VBW76 21/04/2004 KA Kanchipuram Subbit VRN54 30/04/2003 MA Mane Kush VRN56 06/04/2002 MU Mumbai Ankur VWB77 10/12/2005 RA Raipur Ankur VVB77 10/12/2005 RA Raipur Ankur VVB77 10/12/2005 FE Teni Shashan VM88 12/09/2002 VE Vellore Siddhartl VSB28 04/06/2004 BA Vikram Siddhartl VSR928 04/06/2004 IA Vikram Siddhartl VSR928 04/06/2004 IA Siddhartl VFM77 30/04/2002 VE Arjeet Ritu Siddhartl Siddhartl Noff Access Ma Nikram Nt Jew (rsert Query Tools Window Help Help	
VRN54 30/04/2003 MA Mahe Kush VRM06 06/04/2002 MU Mumbai Ankur Ankur Ankur Ankur VK077 10/07/2005 RA Raipur VK078 12/07/2002 VE Shashan VM873 23/07/2002 VE Vellore VSB28 04/06/2004 BA Vikram VJK90 25/10/2002 VE Arjeet VKW27 17/04/2002 TE Ritu VFM77 30/04/2002 MA Sideharit	1
VRM06 06/04/2002 MU Mumbai Ankur Ankur VWB77 10/12/2005 Raipur Ankur Ankur Ankur VMN87 12/09/2002 VE Vellore Shashan Siddhard VMN88 12/09/2002 VE Vellore Siddhard Siddhard VR977 29/10/2002 VE Arjeet Vikram Vikram Vikram VR977 17/04/2002 TE Ritu Siddhard Siddhard VFM77 30/04/2002 MA Siddhard Siddhard vfM777 30/04/2002 MA Siddhard Siddhard	
WWB77 10/12/2005 RA Image: The image of	
VMN86 12/09/2002 V Value Siddharti VBR73 23/10/2005 CH Yamila VSB28 04/06/2004 BA Vikram VK90 25/10/2002 VE Arjeet VR077 17/04/2002 TE Ritu VFM77 30/04/2002 MA Siddharti	
VMN86 12/09/2002 V Value Siddharti VBR73 23/10/2005 CH Yamila VSB28 04/06/2004 BA Vikram VK90 25/10/2002 VE Arjeet VR077 17/04/2002 TE Ritu VFM77 30/04/2002 MA Siddharti	
VSR73 23/10/2005 CH Yamila VSR28 04/06/2004 BA Vikram VK99 25/10/2002 VE Arjeet VRM27 17/04/2002 TE Ritu VFM77 30/04/2002 MA Siddharti	
VUK90 25/10/2002 VE Arjeet VRM27 17/04/2002 ITE Ritu VFM77 30/04/2002 IMA Siddharti	
VRM27 17/04/2002 TE Ritu VFM77 30/04/2002 MA Siddharti ff: Access	
VFM77 30/04/2002 MA Siddhart off Access t yew insert Query Tools Window Help	
Ut Access t yew Insert Query Tools Window Help	
t Yew Insert Query Tools Window Help	
aper4 source : Database (Access 2000 file format)	to be
ect any test date : Select Query identified	
All fields	
Iccaton Name1 💌	
Name1 RegDate Month: Month: [/regx Ver: Yer([regdat: Location Name1 Name2 Title)	
Name1 RecDate Month: (Fear Year: Year((regdats Location Name1 Name2 Title	ear from

Select only cars coming up to three years old 2 marks (one for calculation back three years, one to refine to include short date to the future)

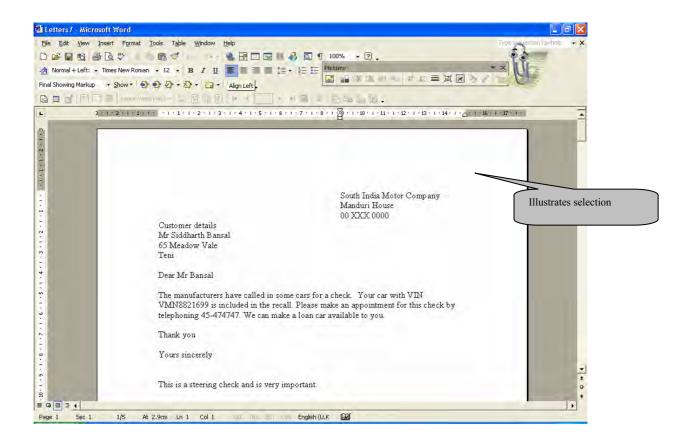
Filter and Sort		? >	<
Filter Records Sort Records			
Field:	Comparison:	Compare to:	
Month	Equal to	1 Select target	
And 💌	_	month 1 mark	
_	·		
_			
•			
 lear All		OK Cancel	

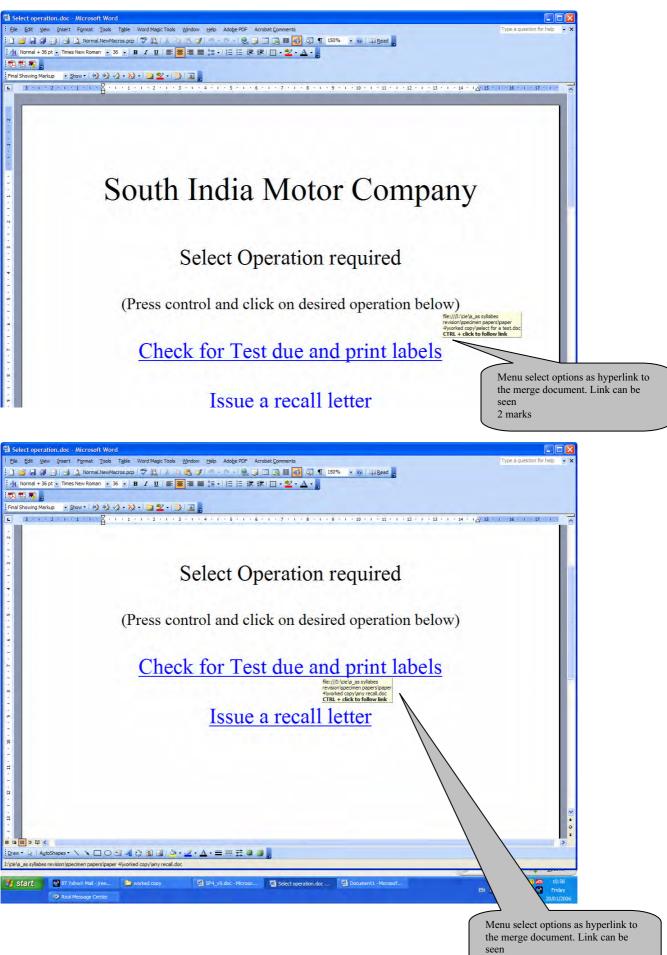


	- 1 6 43 (3) 4	····· 	
paper4 source	Database (Access 2	000 file (ormat)	
Carssales v2 : Tal			
Field Name	Data Type		
VIN	Text		
RegDate	Date/Time		
Location	Text		
Name 1	Text		
Name2	Text		
Title Address1	Text		
Address 1	Text		
-			
			Field Properti
General Lookup			
Field Size	255		
Format			
Input Mask			
Caption			
Default Value	-		
Validation Rule			1011
Validation Text			A field na
Required	No		
Allow Zero Length	Yes		
Indexed	Yes (No Duplicates)		
Unicode Compression	No		
IME Mode	No Control		
IME Sentence Mode Smart Tags	None		

VIN field no duplicates 2 marks

Filter and Sort			? 🔀
Eilter Records Sort Records	Comparison	Compare to:	Select any recall criterion
VIN Recall	Comparison: Equal to		2 marks
And 💌 RegDate	Greater than	01-01-2001	
And 💌 RegDate	▼ Less than	▼ 01-01-2003	Select date range 2 marks
And 💌			
	<u> </u>		<u> </u>
lear All		OK	Cancel





www.theallpapers.com

2 marks

Task D

User Guide

Introduction	8 marks
Examples of usage	8 marks
Error guide	8 marks

Marks awarded for each section

- 7-8 A full and clear explanation of the highest quality. Leaves no areas to be guessed by user
 - 4-6 A clear explanation that may have some gaps in information, leaving user to fill in for themselves some information
 - 2-3 a very brief explanation that does not cover all aspects of the solution. May contain errors. User is left to work out much operation for self
 - 0-1 Minimal and weak explanation with many errors

Example of a User Guide

Introduction

This is a guide to some automated searches that can be produced for the South India Motor Company. They will serve to produce labels or letters to customers either for motor tests that are falling due or to send letters to customers to recall cars for inspection or checks at manufacturers' request. The user will start from a menu screen which may be loaded, but if not, requires file **select operation.doc** to be opened.

This menu option offers two choices at present. One is used to open a document to make labels for tests due and the other is to produce letters for recalling cars. Press control and click on the link to the option that you require.

Examples of use

1 Test invitation labels

The file **select for a test.doc** opens. It is linked to a database file and may prompt you to allow the file to be opened. If it does, the allow it to open the link. The document opens as a sheet of labels and can select between first and subsequent tests if you enter selection criteria. The selection is made by editing the source data list. Click on the edit source data button on the merge toolbar, and select from the field selection drop down menu the advanced option.

Mail	Mail Merge Recipients						
To sort the list, click the appropriate column heading. To narrow down the recipients dis specific criteria, such as by city, click the arrow next to the column heading. Use the che buttons to add or remove recipients from the mail merge.							
	💌 Title	 Address1 	▼ V	💌 RegDate	▼ Mo	▼ Y	
	Mr	8 Milford Road	VHMOO	1/3/2002	1	2002	
	Mr	3 Railway Co	VBW10	10/31/2002	10	2002	
	Mr	53 Derby Road	VAM06	1/17/2002	1	2002	
	Mr	23 Oak Close	VRM06	4/6/2002	4	2002	
	Mr	65 Meadow V	VMN88	9/12/2002	9	2002	
	Mr	122 Derby R	VJK90	10/25/2002	10	2002	
	Mr	15 Melbourn	VRM27	4/17/2002	4	2002	
	Mr	10 Oak Close	VEM77	4/30/2002	4	2002	
	Mr	28 Town Street	VSD90	6/19/2002	6	2002	

Select the month you require by typing in the selection criterion MONTH equals and the number of the month.

Filter and Sor	rt			? 🗙
<u>Filter Records</u>	Sort Records			
Fi	ield:	Comparison:	Compare to:	
Γ	Month 📃	Equal to	▼ 1	
And 💌	•		▼	
_			-	_
-		1	▼	
			-	_
			~	
<u>⊂</u> lear All			ок	ancel

An automatic field selects that if the YEAR is three less than the current one ie 2003, then a first test notice is inserted in the label. When the criteria are all correct, then merge the labels to a new document. You can trial the merge first if you wish. Buttons for these merge operations are found on the merge tool bar.

2 Find cars for recall notices.

The file any **recall.doc** opens. It is linked to a database file and may prompt you to allow the file to be opened. If it does, the allow it to open the link. The file opens a prepared merge document ready to produce letters. You need to select records to be merged. Open the edit source list by pressing the edit source button on the merge toolbar. From the drop down menus at the field headings, choose the advanced option and in the first selection make VIN recall equal to the two letter code for recall. On the next two options, set the *regdate* first to be greater than the start date for the recall, and then to be less than the last date for the recall. When the data selections are made merge the letters to a new document and save or print as required. The merge to new document button is found on the merge menu toolbar.

Handling errors

If the menu does not open the file you want, then these are to found at XXX location. Each can be located and opened on demand.

If, when you open the merge master documents, the merge toolbar does not seem to be active, then you may need to link the document to its source data file. The source data file is XXX.mdb and is located in YYY folder. When you locate the database, you also need to identify the correct query on which the merge is to be based. For the test labels, the query is named zzz and for the recall list it is called vvv.