General Certificate of Education January 2007 Advanced Level Examination



MATHEMATICS Unit Decision 2

MD02

Wednesday 31 January 2007 9.00 am to 10.30 am

For this paper you must have:

- an 8-page answer book
- the **blue** AQA booklet of formulae and statistical tables
- an insert for use in Questions 1 and 6 (enclosed).

You may use a graphics calculator.

Time allowed: 1 hour 30 minutes

Instructions

- Use blue or black ink or ball-point pen. Pencil or coloured pencil should only be used for drawing.
- Write the information required on the front of your answer book. The *Examining Body* for this paper is AQA. The *Paper Reference* is MD02.
- Answer all questions.
- Show all necessary working; otherwise marks for method may be lost.
- The **final** answer to questions requiring the use of calculators should be given to three significant figures, unless stated otherwise.
- Fill in the boxes at the top of the insert.

Information

- The maximum mark for this paper is 75.
- The marks for questions are shown in brackets.

Answer all questions.

1 [Figure 1, printed on the insert, is provided for use in this question.]

A building project is to be undertaken. The table shows the activities involved.

Activity	Immediate Predecessors	Duration (weeks)
A	_	2
В	_	1
C	A	3
D	A, B	2
E	В	4
F	C	1
G	C, D, E	3
Н	E	5
I	F, G	2
J	H, I	3

(a) Complete an activity network for the project on **Figure 1**. (3 marks)

(b) Find the earliest start time for each activity.

(2 marks)

(c) Find the latest finish time for each activity.

(2 marks)

(d) State the minimum completion time for the building project and identify the critical paths. (4 marks)

2 Five successful applicants received the following scores when matched against suitability criteria for five jobs in a company.

	Job 1	Job 2	Job 3	Job 4	Job 5
Alex	13	11	9	10	13
Bill	15	12	12	11	12
Cath	12	10	8	14	14
Don	11	12	13	14	10
Ed	12	14	14	13	14

It is intended to allocate each applicant to a different job so as to maximise the total score of the five applicants.

- (a) Explain why the Hungarian algorithm may be used if each number, x, in the table is replaced by 15 x. (2 marks)
- (b) Form a new table by subtracting each number in the table from 15. Use the Hungarian algorithm to allocate the jobs to the applicants so that the total score is maximised.

 (8 marks)
- (c) It is later discovered that Bill has already been allocated to Job 4. Decide how to alter the allocation of the other jobs so as to maximise the score now possible. (3 marks)
- 3 (a) Display the following linear programming problem in a Simplex tableau.

Maximise
$$P = 5x + 8y + 7z$$
subject to
$$3x + 2y + z \le 12$$

$$2x + 4y + 5z \le 16$$

$$x \ge 0, y \ge 0, z \ge 0$$
 (3 marks)

- (b) The Simplex method is to be used by initially choosing a value in the y-column as a pivot.
 - (i) Explain why the initial pivot is 4. (1 mark)
 - (ii) Perform **two** iterations of your tableau from part (a) using the Simplex method. (6 marks)
 - (iii) State the values of P, x, y and z after your second iteration. (2 marks)
 - (iv) State, giving a reason, whether the maximum value of P has been achieved. (1 mark)

4 (a) Two people, Ros and Col, play a zero-sum game. The game is represented by the following pay-off matrix for Ros.

		Col			
	Strategy	X	Y	Z	
Ros	I	-4	-3	0	
	II	5	-2	2	
	III	1	-1	3	

(i) Show that this game has a stable solution.

(3 marks)

(ii) Find the play-safe strategy for each player and state the value of the game.

(2 marks)

(b) Ros and Col play a different zero-sum game for which there is no stable solution. The game is represented by the following pay-off matrix for Ros.

		Col			
	Strategy	C_1	C ₂	C ₃	
Ros	R_1	3	2	1	
	R_2	-2	-1	2	

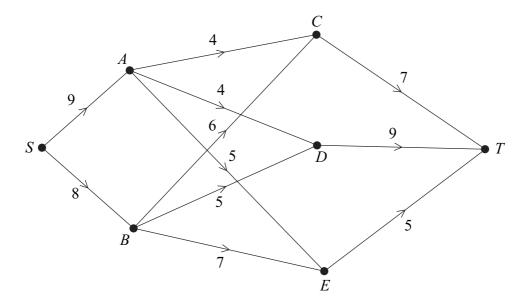
(i) Find the optimal mixed strategy for Ros.

(7 marks)

(ii) Calculate the value of the game.

(1 mark)

5 A three-day journey is to be made from S to T, with overnight stops at the end of the first day at either A or B and at the end of the second day at one of the locations C, D or E. The network shows the number of hours of sunshine forecast for each day of the journey.



The optimal route, known as the maximin route, is that for which the least number of hours of sunshine during a day's journey is as large as possible.

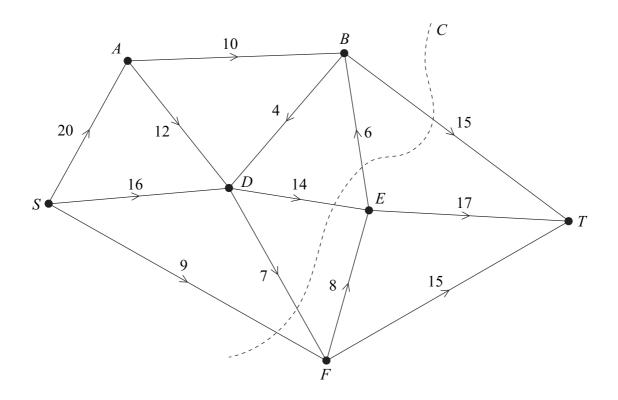
- (a) Explain why the three-day route SAET is better than SACT. (2 marks)
- (b) Use dynamic programming to find the optimal (maximin) three-day route from S to T.

 (8 marks)

Turn over for the next question

6 [Figures 2 and 3, printed on the insert, are provided for use in this question.]

The diagram shows a network of pipelines through which oil can travel. The oil field is at S, the refinery is at T and the other vertices are intermediate stations. The weights on the edges show the capacities in millions of barrels per hour that can flow through each pipeline.



- (a) (i) Find the value of the cut marked C on the diagram. (1 mark)
 - (ii) Hence make a deduction about the maximum flow of oil through the network.

 (2 marks)
- (b) State the maximum possible flows along the routes SABT, SDET and SFT. (2 marks)
- (c) (i) Taking your answer to part (b) as the initial flow, use a labelling procedure on **Figure 2** to find the maximum flow from *S* to *T*. Record your routes and flows in the table provided and show the augmented flows on the network diagram. (6 marks)
 - (ii) State the value of the maximum flow, and, on **Figure 3**, illustrate a possible flow along each edge corresponding to this maximum flow. (2 marks)
 - (iii) Prove that your flow in part (c)(ii) is a maximum. (2 marks)

END OF QUESTIONS

There are no questions printed on this page

There are no questions printed on this page

Surname	Other Names							
Centre Number					Candidate Number			
Candidate Signature	е							

General Certificate of Education January 2007 Advanced Level Examination



MATHEMATICS Unit Decision 2 MD02

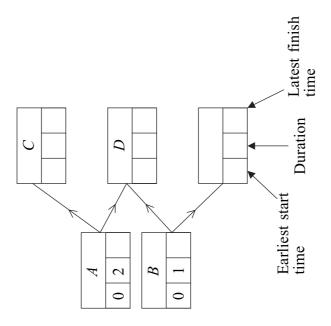
Insert

Insert for use in Questions 1 and 6.

Fill in the boxes at the top of this page.

Fasten this insert securely to your answer book.

Turn over for Figure 1

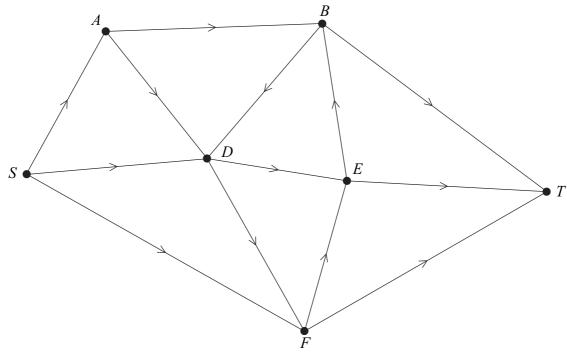


Route Flow

SABT
SDET
ST

Figure 2 (for use in Question 6(c)(i))

Figure 3 (for use in Question 6(c)(ii))



There is no text printed on this page